https://doi.org/10.21741/9781644902516-11

Performance analysis of chicken manure coated slow-release urea fertilizer (CM-CSRUF)

ALI Shaan Manzoor Ghumman^{1,2,a}, RASHID Shamsuddin^{1,2,b,*}, YEONG Yin Fong^{1,c} and HAMAD Almohamadi^{3,d}

¹Chemical Engineering Department, Universiti Teknologi PETRONAS, 32610 Bandar Seri Iskandar, Perak Darul Ridzuan, Malaysia

²HICoE, Center for Biofuel and Biochemical Research (CBBR), Institute of Self-Sustainable Building (ISB), Universiti Teknologi PETRONAS, 32610, Seri Iskandar, Perak, Malaysia

³Department of Chemical Engineering, Faculty of Engineering, Islamic University of Madinah, Madinah Saudi Arabia

^aalishaan.ghumman@utp.edu.my, ^bmrashids@utp.edu.my, ^cyinfong.yeong@utp.edu.my, ^dhha@iu.edu.sa

Keywords: Chicken Manure, Coated Urea, Nutrient Use Efficiency, Soil Contamination

Abstract. Slow-release fertilizers (SRFs) are developed, to halt the nutrient loss to the environment, either by coating the urea or by infusing the urea in a hydrophobic material. SRFs reduces the nutrient release to that point where a single application of fertilizer can meet the nutrient demand of the plants. Diverse range of materials have already been utilized to produce SRFs, however several disadvantages such hydrophilicity, non-biodegradability and crystallinity limit their scale up. Herein, we reported the production of coating of urea using chicken manure with paraffin wax as a binder. Nitrogen release test of the coated urea revealed that only 11.8% of total nutrients were released in first 12 h whereas uncoated urea released \geq 99.9 % nutrients. Ritger-Peppas model was found to best fit the nutrient release kinetic data with an R² value of 0.97.

Introduction

With the global population dramatically growing to reach the estimated number of 9.5 billion by 2050, the worldwide food demand has also risen and thus the anticipated apiece food requirement is likely to be doubled by that year [1,2]. Asynchrony between the release of nutrients (ammonium (NH_4^+) and nitrate (NO_3^-)) from urea and the crop demand has resulted in losing surplus nutrients due to the leaching, volatilization, and nitrous emission, provoking a ineffective plant nutrient uptake efficiency (NUE) and also serious environmental problems [3,4]. Only 30% of the applied urea applied is absorbed by the plants [5–7].

Slow-release fertilizers (SRFs), a purposefully engineered manure that delays the release of nutrients following the sequential nutrient requirement of plants, are usually used to improve the nutrient use efficiency (NUE) [8]. SRFs are produced by encapsulating the urea granule using hydrophobic materials, which reduces the nitrogen release to that point where a single application of fertilizer can meet the nitrogen requirement of crops [9]. Diverse range of materials have already been synthesized to coat the urea which includes synthetic (methacrylic acid copolymers [10], inverse vulcanized copolymers [11–13] Polyacrylic acid latex [14], polyurethane [15], waste polystyrene (thermocol) [16], Ca-Mg phosphate polyolefin, polyolefin plus dicyandiamide, poly(lactic acid-co-ethylene terephthalate) [17]) and natural (starch [18], lignin [19], ethylcellulose [20], and bio-based polyurethane) polymers. These materials have shown encouraging lab results in term nutrient release, however, the nonbiodegradability of synthetic polymers contaminates the soil and on the other hand the poor mechanical and physical properties of natural polymers requires

Content from this work may be used under the terms of the Creative Commons Attribution 3.0 license. Any further distribution of this work must maintain attribution to the author(s) and the title of the work, journal citation and DOI. Published under license by Materials Research Forum LLC.

modification using plasticizers or crosslinkers increasing the overall cost. These disadvantages arise the need to look for other sustainable and biodegradable materials.

Malaysia being the 3rd largest chicken consumer in the world produces chicken manure in abundance [21]. Chicken manure compared to other manures is a nitrogen, phosphorous and potassium (NPK) enriched organic fertilizer but its direct application to soil leads environmental pollution such as greenhouse gas (GHG) emission, soil acidification and water contamination due to leaching [22]. Therefore, proper treatment process is needed for its application to soil. Our lab recently treated the chicken manure to produce biogas after which chicken manure does not any harmful gases and safe to be use. Herein, we reported the production of slow-release fertilizer by coating chicken manure using paraffin wax as a binder on urea. Then nitrogen release test was conducted on coated urea in distilled to evaluate its slow-release properties.

Materials

Urea was procured from PETRONAS Fertilizer Kedah Sdn. Bhd. Malaysia. Diacetyl monoxime (DAM), thiosemicarbazide (TSC), and O-phosphoric acid (85%) were purchased from Sigma-Aldrich, USA. Paraffin wax was purchased from Kinetic chemical Sdn Bhd Malaysia. All materials were used as received without purification.

Methods

Coating of Urea

First of all, a coating solution was prepared, by melting 5 g of paraffin wax at 80 °C and mixed with 8 g of chicken manure under continuous mixing to obtain homogenous mixture. After this, 10 g of urea was coated using a dip coating method and allowed to cool at room temperature.

Nitrogen Release Test

DAM calorimetry method was used to estimate the nitrogen release from coated urea. This method includes the preparation of color reagent by mixing the acid reagent (460 ml), TSC (15 ml) and DAM (25 ml) solution which were prepared by dissolving 0.25 g Thiosemicarbazide and 2.5 g of Diacetyl monoxime in a 100 ml of distilled water, separately and for acid reagent phosphoric acid (250 ml), sulfuric acid (10 ml) and distilled water (240 ml) were mixed. In order to analyze the nitrogen release properties of the coated urea, 2.0±0.1 g of the developed fertilizer was immersed in 200 ml distilled water in an Erlenmeyer flask sealed with cling wrap. After every 12 h the homogenously mixed 2.5 ml of sample was taken out and mixed with 7.5 ml of color reagent and placed in water bath heated at 85 °C and allowed to react for 30 mins after the sample was allowed cool at room temperature. The resultant solution was then analyzed using UV-vis spectrophotometer.

Kinetics of Release

First-order, Parabolic diffusion, Ritger-Peppas and Elovich models were used to investigate release kinetic data to understand mechanism of release from the newly developed fertilizer. Models used are given in Table 1. R^2 value was used to evaluate these models.

Model	Equation	Ref [23,24]	
First-order	$\ln(N_o - N_t) = \ln(N_o) - kt$		
Parabolic diffusion	$N_t = b + kt^{0.5}$	[25,26]	
Ritger-Peppas	$\ln\left[\frac{M_t}{M_o}\right] = \ln k + n \ln t$	[27,28]	
Simple Elovich	$N_t = b + k \ln t$	[29,30]	

Table 1:Models us	ed for	describing	nitrogen l	leaching	kinetics data.
10000 100000000000000					

Where t is the release time, N_o is the highest release rate, N_t is the cumulative release rate of nitrogen in time t, the ratio of M_t to M_o is the rate of Nitrogen release in time t, K is the constant of diffusion (which depends on the type of material and osmotic medium), and n is the diffusional exponent which indicates the transport mechanism.

Results and Discussion

Nitrogen elease in Distilled Water. Figure 1 shows the nitrogen release performance of coated and uncoated urea. The slow-release properties of coated urea were evaluated in distilled water at room temperature. The integrity of the coating film is reflected by the initial nutrient release rate. Thoroughly coated urea releases less nutrient compared to uncoated urea. The uncoated urea released almost 99.9 % of its total nutrient in first 12 h. In case of the coated urea, only 11.8 % of its nutrient in first 12 h. Results are almost similar to the biopolymers [31], which demonstrate that chicken manure can be used as a effective coating material.

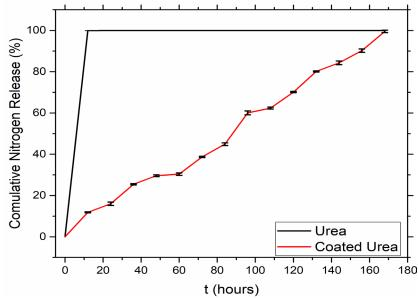
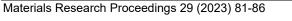


Figure 1: Cumulative nitrogen release percentage as a function of time for coated and uncoated urea.

Release Kinetics

Few models were used to elucidate the functioning of the newly developed coated fertilizer and to get the parameters of release kinetics. Kinetic of release of nutrient from coated urea based on four different models are presented in Figure 2. The kinetic data best fit the Ritger-Peppas law with very high coefficient of determination (R^2) value which is more than 0.97. This is due to the fact that the nutrient releases follows both Fickian and Non-Fickian as indicated by the mass transport indicating number n =0.85 which is known as anomalous phenomena [13].



https://doi.org/10.21741/9781644902516-11

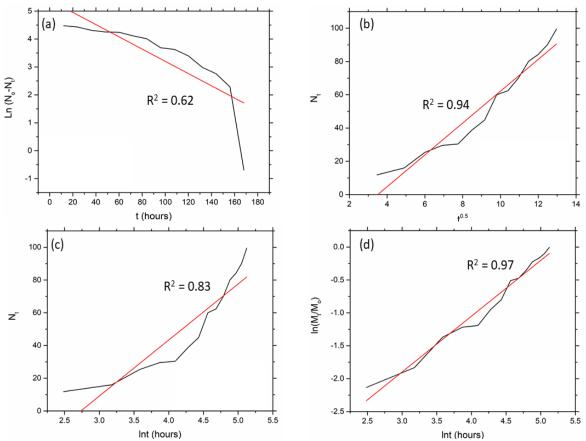


Figure 2: (a) First order, (b) Parabolic, (c) Simple Elovich and (d) Ritger-Peppas models.

Conclusion

Using paraffin wax as a binder urea granule were dip coated with chicken manure to produce novel slow-release coated urea (SRCU). Slow-release properties of the developed fertilizers were examined using nitrogen release test in distilled water. Pristine urea releases more than 99% of its total nutrient in less than 12h, whereas it took almost 680 h in case of SRCU to release \geq 99% nutrients. R² value of 0.97 for Ritger-Peppas model suggested that the kinetic release data best fir this model.

Acknowledgement

The authors would like to acknowledge the funding supports from Ministry of Higher Education (MOHE) Malaysia through HICoE grant (Cost Centre 015MA0-052/015MA0-104/015MA0-136) to CBBR.

References

 M.E. Brown, B. Hintermann, N. Higgins, Markets, climate change, and food security in West Africa, Environ. Sci. Technol. 43 (2009) 8016–8020. https://doi.org/10.1021/es901162d
S.H. Chien, L.I. Prochnow, H. Cantarella, Recent Developments of Fertilizer Production and Use to Improve Nutrient Efficiency and Minimize Environmental Impacts, 1st ed., Elsevier Inc., 2009. https://doi.org/10.1016/S0065-2113(09)01008-6

[3] E.L. Carter, N. Flugga, J.L. Boer, B. Mulrooney, R.P. Hausinger, E.L. Carter, Interplay of metal ions and urease, Metallomics. 1 (2009) 207–221. https://doi.org/10.1039/b903311d

[4] V. Achal, X. Pan, Characterization of Urease and Carbonic Anhydrase Producing Bacteria and Their Role in Calcite Precipitation, Curr Microbiol. 62 (2011) 894–902. https://doi.org/10.1007/s00284-010-9801-4 [5] Suherman, D.D. Anggoro, Producing slow release urea by coating with Starch/Acrylic Acid in fluid bed spraying, Int. J. Eng. Technol. 11 (2011) 77–80.

[6] A. Zarei, V. Ghaffarian, Preparation and Characterization of Biodegradable Cellulose Acetate-Starch Membrane, Polym. - Plast. Technol. Eng. 52 (2013) 387–392. https://doi.org/10.1080/03602559.2012.752831

[7] M.Y. Naz, S.A. Sulaiman, B. Ariwahjoedi, K.Z.K. Shaari, Characterization of modified tapioca starch solutions and their sprays for high temperature coating applications, Sci. World J. 2014 (2014). https://doi.org/10.1155/2014/375206

[8] A. Shaviv, Advances in Controlled Release of Fertilizers 71, before printing., Adv. Agron. 71 (2000) 1–49. https://doi.org/10.1016/S0065-2113(01)71011-5

[9] B. Azeem, K. Kushaari, Z.B. Man, A. Basit, T.H. Thanh, Review on materials & methods to produce controlled release coated urea fertilizer, J. Control. Release. 181 (2014) 11–21. https://doi.org/10.1016/j.jconrel.2014.02.020

[10] M.W. Donida, S.C.S. Rocha, Coating of urea with an aqueous polymeric suspension in a two-dimensional spouted bed, Dry. Technol. 20 (2002) 685–704. https://doi.org/10.1081/DRT-120002824

[11] A.S.M. Ghumman, R. Shamsuddin, M.M. Nasef, C. Maucieri, O.U. Rehman, A.A. Rosman, M.I. Haziq, A. Abbasi, Degradable Slow-Release Fertilizer Composite Prepared by Ex Situ Mixing of Inverse Vulcanized Copolymer with Urea, Agronomy. 12 (2022). https://doi.org/https://doi.org/10.3390/agronomy12010065

[12] A.S.M. Ghumman, R. Shamsuddin, M.M. Nasef, E.G. Krivoborodov, S. Ahmad, A.A. Zanin, Y.O. Mezhuev, A. Abbasi, A Degradable Inverse Vulcanized Copolymer as a Coating Material for Urea Produced under Optimized Conditions, Polymers (Basel). 13 (2021). https://doi.org/https://doi.org/10.3390/polym13224040

[13] A.S.M. Ghumman, R. Shamsuddin, M.M. Nasef, W.Z.N. Yahya, A. Abbasi, H. Almohamadi, Sulfur enriched slow-release coated urea produced from inverse vulcanized copolymer, Sci. Total Environ. 846 (2022) 157417.

https://doi.org/10.1016/j.scitotenv.2022.157417

[14] R. Lan, Y. Liu, G. Wang, T. Wang, C. Kan, Y. Jin, Experimental modeling of polymer latex spray coating for producing controlled-release urea, Particuology. 9 (2011) 510–516. https://doi.org/10.1016/j.partic.2011.01.004

[15] Q. Li, S. Wu, T. Ru, L. Wang, G. Xing, J. Wang, Synthesis and performance of polyurethane coated urea as slow/controlled release fertilizer, J. Wuhan Univ. Technol. Mater. Sci. Ed. 27 (2012) 126–129. https://doi.org/10.1007/s11595-012-0421-7

[16] Y.C. Yang, M. Zhang, Y. Li, X.H. Fan, Y.Q. Geng, Improving the quality of polymercoated urea with recycled plastic, proper additives, and large tablets, J. Agric. Food Chem. 60 (2012) 11229–11237. https://doi.org/10.1021/jf302813g

[17] N. Jintakanon, P. Opaprakasit, A. Petchsuk, M. Opaprakasit, Controlled-release materials for fertilizer based on lactic acid polymers, Adv. Mater. Res. 55–57 (2008) 905–908. https://doi.org/10.4028/www.scientific.net/amr.55-57.905

[18] R. Ito, B. Golman, K. Shinohara, Design of multi-layer coated particles with sigmoidal release pattern, Chem. Eng. Sci. 60 (2005) 5415–5424. https://doi.org/10.1016/j.ces.2005.04.023

[19] W.J. Mulder, R.J.A. Gosselink, M.H. Vingerhoeds, P.F.H. Harmsen, D. Eastham, Lignin based controlled release coatings, Ind. Crops Prod. 34 (2011) 915–920. https://doi.org/10.1016/j.indcrop.2011.02.011

[20] M. Fernández-Pérez, F.J. Garrido-Herrera, E. González-Pradas, M. Villafranca-Sánchez, F. Flores-Céspedes, Lignin and ethylcellulose as polymers in controlled release formulations of

urea, J. Appl. Polym. Sci. 108 (2008) 3796–3803. https://doi.org/10.1002/app.27987

[21] M.D. Manogaran, R. Shamsuddin, M.H. Mohd Yusoff, M. Lay, A.A. Siyal, A review on treatment processes of chicken manure, Clean. Circ. Bioeconomy. 2 (2022) 100013. https://doi.org/10.1016/j.clcb.2022.100013

[22] N.O. Chijioke, M. Uddin Khandaker, K.M. Tikpangi, D.A. Bradley, Metal uptake in chicken giblets and human health implications, J. Food Compos. Anal. 85 (2020) 103332. https://doi.org/10.1016/j.jfca.2019.103332

[23] Y. He, Z. Wu, L. Tu, Y. Han, G. Zhang, C. Li, Encapsulation and characterization of slow-release microbial fertilizer from the composites of bentonite and alginate, Appl. Clay Sci. 109–110 (2015) 68–75. https://doi.org/10.1016/j.clay.2015.02.001

[24] A. Rashidzadeh, A. Olad, M.J. Hejazi, Controlled Release Systems Based on Intercalated Paraquat onto Montmorillonite and Clinoptilolite Clays Encapsulated with Sodium Alginate, Adv. Polym. Technol. 36 (2017) 177–185. https://doi.org/10.1002/adv.21597

[25] H. Shariatmadari, M. Shirvani, A. Jafari, Phosphorus release kinetics and availability in calcareous soils of selected arid and semiarid toposequences, Geoderma. 132 (2006) 261–272. https://doi.org/10.1016/j.geoderma.2005.05.011

[26] Y. Liang, X. Cao, L. Zhao, X. Xu, W. Harris, Phosphorus Release from Dairy Manure, the Manure-Derived Biochar, and Their Amended Soil: Effects of Phosphorus Nature and Soil Property, J. Environ. Qual. 43 (2014) 1504–1509. https://doi.org/10.2134/jeq2014.01.0021

[27] P.L. Ritger, N.A. Peppas, A simple equation for description of solute release II. Fickian and anomalous release from swellable devices, J. Control. Release. 5 (1987) 37–42. https://doi.org/10.1016/0168-3659(87)90035-6

[28] L. Wu, M. Liu, Slow-release potassium silicate fertilizer with the function of superabsorbent and water retention, Ind. Eng. Chem. Res. 46 (2007) 6494–6500. https://doi.org/10.1021/ie0705731

[29] M. Park, J.S. Kim, C.L. Choi, J.E. Kim, N.H. Heo, S. Komarneni, J. Choi, Characteristics of nitrogen release from synthetic zeolite Na-P1 occluding NH4NO3, J. Control. Release. 106 (2005) 44–50. https://doi.org/10.1016/j.jconrel.2005.02.029

[30] N. Abdu, Formulation of a first-order kinetic model and release of added phosphorus in a savanna soil, Arch. Agron. Soil Sci. 59 (2013) 71–81. https://doi.org/10.1080/03650340.2011.600308

[31] B. Azeem, K. KuShaari, M. Naqvi, L.K. Keong, M.K. Almesfer, Z. Al-Qodah, S.R. Naqvi, N. Elboughdiri, Production and characterization of controlled release urea using biopolymer and geopolymer as coating materials, Polymers (Basel). 12 (2020). https://doi.org/10.3390/polym12020400